

APPLICATIONS

- Chemical plants
- Sanitary industry
- Pharmaceutical plants
- Cosmetics
- Adhesive manufacturing
- Paint and varnish manufacturing
- Ink manufacturing
- Printing plants
- Soap and detergent manufacturing
- Rubber and plastics manufacturing
- Pulp and paper industry
- Mining
- Automotive manufacturing
- Electric power
- Railroads
- Chemical waste hauling and incineration
- Fiberglass manufacturing
- Agricultural chemicals
- Nuclear industry
- Liquid transfer terminals
- Petrochemical industry
- Circuit board manufacture
- Oils and solvents
- Fertilizer
- Environmental products
- and more!



PROTECT BOTH THE ENVIRONMENT AND EMPLOYEES WHILE AVOIDING COSTLY CLEAN-UPS. CONSERVE EVERY DROP OF PRECIOUS COMMODITIES.

NO DRIPS

- Protect environment and employees
- Minimize exposure to fluids
- Eliminate costly clean up

BETTER FLOW

- Smooth bore
- Simple configuration
- Low pressure drop
- Ideal for higher viscosity fluids

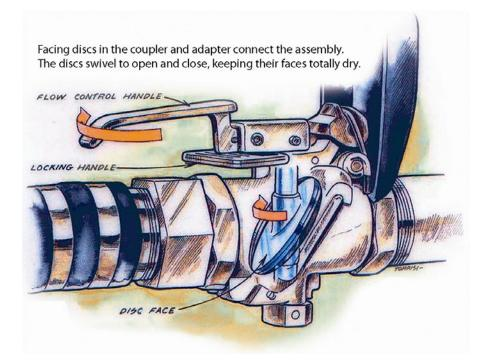
NO SPILLS

- Secure flow shutoff
- Flow stopped and components sealed before coupling can be separated
- Interlock prevents accidental opening
- Helps meet EPA standards

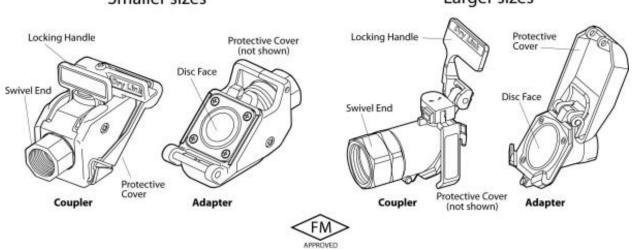
SMALLER AND LIGHTER

- Compact and lightweight
- Easy to maneuver
- Fits in tight spaces
- Yet still drip free and high flow

NO DRIPS, NO SPILLS



Dry Link couplings trap fluids before they drip onto the floor or ground. Even small drips can pollute or be dangerous or expensive. Disconnected Dry Link couplings are completely drip free. The flow shut-off mechanism resembles a butterfly valve with very low flow restriction. This design enhances flow while also reducing the risk of internal gunk-ups that can lead to connection malfunctions. A safety interlock prevents accidental opening, and a unique sealing arrangement results in the world's most drip-free dry disconnect.

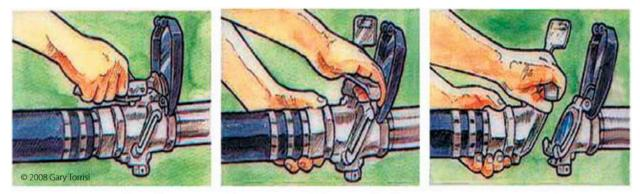


Smaller sizes

Larger sizes

NO HASSLE OPERATION

- BUILT-IN SWIVEL END IN COUPLER FOR EASY HOSE ALIGNMENT.
- UP TO 50% LIGHTER THAN COMPARABLE DRY DISCONNECT COUPLINGS.
- EASY MAINTENANCE. ACCESSIBLE PARTS.



Turn flow control handle.

Press release and lift locking handle.

Remove coupler.

Dry Link is the premier manufacturer of dry disconnect hose couplings for the chemical, petrochemical,pharmaceutical, biotechnology, and food industries. Ideal for hazardous, high viscosity, high-flow, and hygienic applications.

Our patented couplings are up to 50% lighter and more compact than comparable dry-disconnect couplings. Plus, Dry Link couplings use fewer internal components for maximum flow.

Couplings are available in seven sizes, three body materials, four seal materials, and four end connections. We also offer sanitary and keyed couplings. We understand that the modern world depends on substances that could cause harm if they are not stored or handled properly. The only true drip-free coupling on the market. Offers a greater protection to workers, eliminates costly clean-ups, and helps you meet EPA standards. Dry Link couplings help reduce green house gases.

Dry Link has served domestic and international customers since the early 90s. We are the worldwide industry leader. We place a high value on listening to our customers and building strong and lasting relationships. We are committed to superior service and quality. Our innovative products and attention to custom orders have earned us a leadership position in this business. We aim for a safer workplace and a cleaner world. Dry Link dry-disconnect couplings (also called "dry-break couplings") can be used anywhere a hose is used to transfer fluids, especially where the fluids are hazardous, toxic, corrosive or flammable. This includes bulk fluid transfer applications such as tank trucks, railroad cars, and portable tank containers. It also includes in-plant switching manifolds and moving equipment such as portable batch reactor vessels.

STANDARD COUPLINGS

Standard Dry Link couplings consist of a coupler that can be attached to a hose and an adapter that can be fixed to a tank, manifold, pipe, or other equipment. An automatic interlocking mechanism shuts off both the coupler and the adapter when the coupling is disconnected.

HOUSING MATERIAL

All wetted parts of standard and sanitary couplings are Type 316 stainless steel. For services where severe corrosives are a concern, Dry Link couplings are also available with Alloy 20 (Carpenter 20) or Hastelloy C wetted parts construction.

KEYED COUPLINGS

Keyed couplings are used in batch process plants and manifolds for preventing accidental crosscontamination of fluids. A mechanical interlock allows only a matching coupler and adapter to be connected.

SANITARY COUPLINGS

Sanitary couplings are typically specified in pharmaceutical, biotech, semiconductor, food, and cosmetic industries where ultra cleanliness is required. Sanitary couplings are internally polished to 20 RA micro-inch mirror finish (electropolish also available). The smooth bore has no voids, dead spaces, crevices, or fillers that may trap bacteria. Easily sanitized using steam or other methods. FDA and USP certification is available as an option.

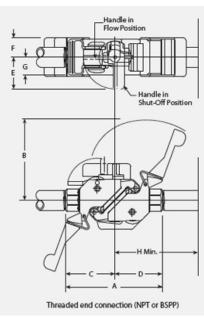


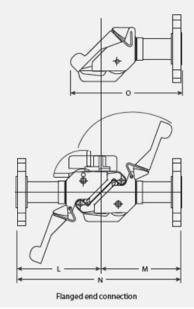
STANDARD 2" COUPLING

STANDARD AND SANITARY COUPLINGS

1/2" (DN 15), 3/4" (DN 20), 1" (DN 25) & 11/2 " (DN 40)

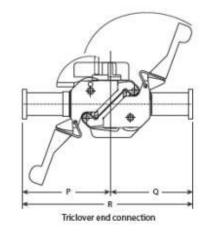
Couplers include a standard built-in swivel. Optional swivel is available for adapters. Available in Stainless Steel 316 housing material.





WEIGHT (lb/kg)

	Thread	ded End	Flan	ged	Triclover						
Normal Size	Coupler	Adapter	Coupler	Adapter	Coupler	Adapter					
½", ¾", 1" (lb)	2.0	1.8	5.3	5.0	3.1	2.8					
DN 15, 20, 25 (kg)	0.9	0.8	2.4	2.3	1.4	1.3					
1 ½" (lb)	3.4	3.1	7.4	7.0	5.0	4.6					
DN 40 (kg)	1.5	1.4	3.4	3.4	2.3	2.1					



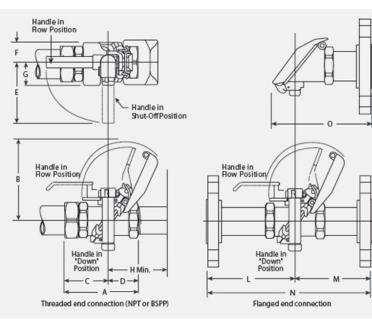
DIMENSIONS (in/mm)

	All Units							Flanged				Triclover			
Normal Size	А	В	С	D	E	F	G	н	L	М	N	0	Р	Q	R
½", ¾", 1" (in)	6.26	5.31	3.16	3.10	2.10	1.17	1.17	3.10	5.55	5.13	10.68	6.80	4.56	4.56	9.12
DN 15, 20, 25 (kg)	159	135	80	79	53	30	30	79	141	130	271	173	116	116	232
1 ½" (in)	7.40	6.76	3.75	3.65	2.50	1.42	1.42	3.65	7.03	6.63	13.66	8.75	5.12	5.12	10.25
DN 40 (kg)	188	171	95	93	64	36	36	93	179	168	347	222	130	130	260

STANDARD AND SANITARY COUPLINGS

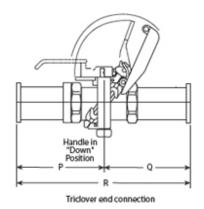
2 " (DN 50), 3" (DN 80) & 4" (DN 100)

Couplers include a standard built-in swivel. Optional swivel is available for adapters. Available in Stainless Steel 316 and Alloy 20 housing materials.



WEIGHT (lb/kg)

	Threaded End		Flan	ged	Triclover		
Normal Size	Coupler	Adapter	Coupler	Adapter	Coupler	Adapter	
2" (lb)	5.0	3.0	11.5	9.0	7.0	5.0	
DN 50 (kg)	2.3	1.4	5.2	4.1	3.2	2.3	
3" (lb)	14.0	9.0	27.0	21.3	16.5	11.5	
DN 80 (kg)	6.4	4.1	12.2	9.7	7.5	5.2	
4" (lb)	*	*	32.5	26.8	18.3	13.3	
DN 100 (kg)	*	*	14.7	12.2	8.3	6.1	

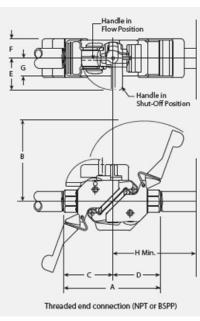


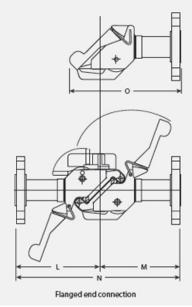
DIMENSIONS (in/mm)

	All Units						Flanged				Triclover				
Normal Size	А	В	С	D	E	F	G	н	L	М	N	0	Р	Q	R
2" (in)	6.26	6.50	3.73	2.53	5.25	1.70	2.00	5.00	8.00	6.56	14.59	8.40	4.00	4.00	8.00
DN 50 (mm)	159	165	95	64	133	43	51	127	255	167	421	203	102	102	204
3" (in)	8.54	9.88	5.04	3.50	7.38	2.35	2.65	7.00	11.06	7.56	18.62	10.25	6.00	6.00	12.00
DN 80 (mm)	217	251	130	89	187	60	67	178	281	192	473	241	153	153	306
4" (in)	12.54	9.88	7.04	5.50	7.38	2.35	2.65	7.00	11.06	7.56	18.62	10.25	6.00	6.00	12.00
DN 100 (mm)	319	251	179	140	187	60	67	178	281	192	473	241	153	153	306

HASTELLOY C COUPLINGS 1" (DN 25), 11/2 ", (DN 40), & 2" (DN 50)

Dry Link couplings with Hastelloy C wetted parts are especially designed for highly corrosive applications.





WEIGHT (lb/kg)

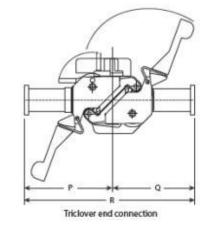
	Threaded End		Flan	ged	Triclover		
Normal Size	Coupler	Adapter	Coupler	Adapter	Coupler	Adapter	
1" (lb)	3.4	3.1	7.4	7.0	5.0	4.6	
DN 25 (kg)	1.5	1.4	3.4	3.4	2.3	2.1	
1 ½" (lb)	3.4	3.1	7.4	7.0	5.0	4.6	
DN 40 (kg)	1.5	1.4	3.4	3.4	2.3	2.1	
2" (lb)	4.9	3.5	9.4	9.0	7.5	7.0	
DN 50 (kg)	2.2	1.6	4.3	4.1	3.4	3.2	

*Contact Dry Link

DIMENSIONS (in/mm)

	All Units						Flanged				Triclover				
Normal Size	А	В	С	D	E	F	G	н	L	М	N	0	Р	Q	R
1" (in)	7.40	6.76	3.75	3.65	2.50	1.42	1.42	3.65	7.03	6.63	13.66	8.75	5.12	5.12	10.25
DN 25 (mm)	188	171	95	93	64	36	36	93	179	168	347	222	130	130	260
1 ½" (in)	7.40	6.76	3.75	3.65	2.50	1.42	1.42	3.65	7.03	6.63	13.66	8.75	5.12	5.12	10.25
DN 40 (mm)	188	171	95	93	64	36	36	93	179	168	347	222	130	130	260
2" (in)	9.37	6.76	5.16	4.21	2.50	1.42	1.42	3.65	8.44	7.19	15.63	9.31	*	*	*
DN 50 (mm)	238	171	131	107	64	36	36	93	214	183	397	236	*	*	*

*Contact Dry Link



KEYED COUPLINGS

- PREVENT ACCIDENTAL CONNECTIONS AND CROSS CONTAMINATION.
- MATCHED SETS OF COUPLERS AND ADAPTERS WITH MECHANICAL KEYS.
- KEYED UNITS WILL NOT LATCH ONTO STANDARD NON-KEYED UNITS

1/2" (DN 15), 3/4" (DN 20), 1" (DN 25) & 11/2" (DN 40) (SS316), 1" (DN 25), 11/2" (DN 40) & 2" (DN 50) (Hastelloy C)

For a particular key code, custom-machined matched couplers and adapters can latch only onto each other. Coupler keys are designated as 1C, 2C, 3C, etc., and adapter keys as 1A, 2A, 3A, etc. So a coupler stamped with key 1C will connect only with an adapterstamped with key 1A. When ordering, please specify key code numbers of your choice.

2" (DN 50), 3" (DN 80), & 4", (DN 100) (SS316 and Alloy 20)

For 2", 3", and 4" size couplings, each coupler and adapter of the set has an attached key on each side. of the body. Coupler keys are designated 1F, 2F, 3F, etc. and the adapter keys 1M, 2M, 3M, etc. These designations are stamped on the keys themselves. Keys are field replaceable. One key (for example, 5F) is fitted to the left-hand side and one (for example, 4F) to the right-hand side of a coupler to give the coupler a unique designation 5FL/4FR. The mating adapter for this coupler will have a unique designation of 5ML/4MR. Each combination is given a set code, in this case set code "T". When ordering, please specify the set code of your choice.





	Cou	ıpler	Ada	pter
Set Code	Marketing on Left Key	Marketing on Right Key	Marketing on Left Key	Marketing on Right Key
А	1F	1F	1M	1M
В	1F	2F	1M	2M
С	1F	3F	1M	ЗM
D	1F	4F	1M	4M
E	2F	1F	2M	1M
F	2F	2F	2M	2M
G	2F	3F	2M	3M
Н	2F	4F	2M	4M
1	3F	1F	3M	1M
J	3F	2F	3M	2M
K	3F	3F	ЗM	3M
L	3F	4F	3M	4M
Μ	4F	1F	4M	1M
Ν	4F	2F	4M	2M
0	4F	3F	4M	3M
Р	4F	4F	4M	4M
Q	5F	1F	5M	1M
R	5F	2F	5M	2M
S	5F	3F	5M	3M
Т	5F	4F	5M	4M
U	5F	5F	5M	5M

MAXIMUM WORKING PRESSURE

Nominal Size	Stainless 316 and Alloy 20	Hastelloy C
1⁄2" (DN 15), ¾" (DN 20) & 1" (DN 25)	210 psi (14.3 bar)	210 psi (14.3 bar)
1½" (DN 40)	210 psi (14.3 bar)	210 psi (14.3 bar)
2" (DN 50)	150 psi (10.3 bar)	210 psi (14.3 bar)
3" & 4" (DN 80 & DN 100)	120 psi (8.3 bar)	Not applicable

BENDING MOMENTS (COUPLED ASSEMBLY)

Maximum 200 ft-lb. (271 n•m) at the swivel

VACUUM

Tested to 28" (711 mm) Hg vacuum in all positions without leakage.

OPERATING TEMPERATURE RANGE

Fluoroelastomer (FFKM, Viton®)	-20°F to +230°F
or EPDM seals	(-29°C to +110°C)
PTFE seals	+20°F to +230° F (-7°C to +110°C)

 $Contact \ {\rm Dry} \ {\rm Link} \ for \ higher \ or \ lower \ temperature \ limit \ requirements.$

WETTED METAL PARTS

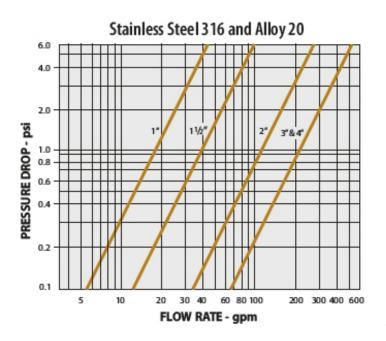
Standard	All 316 stainless steel ASTM A351, Grade CF8M
Optional	Alloy 20 ASTM A351, Grade CN7M
Optional	Hastelloy C * ASTM A494, Grade CW2M

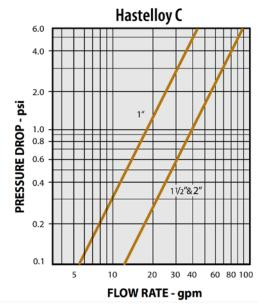
Disc is electroless nickel plated to reduce galling. * Body & Disc are grade CW2M. Other wetted parts may be grade C276.

SEALS

Fluoroelastomer (FKM, Viton®)	Typically used for oxidizing acids, petroleum oils, hydrocarbons, lubricants, hydraulic fluids, or organic liquids.
EPDM	Typically used with dilute acids, ketones, or alcohol.
PTFE	Typically used with most chemicals and solvents.
Perfluoroelastomer (FFKM/Chemraz®/Kalrez®)	Typically used for higher temperatures and for fluids that have suspended grit.

For special applications and optional materials, please contact Dry Link.





HOW TO ORDER

Please order by specifying component, size, housing material, main seal material, end connection, and any special requirements. Special tube ends and metric flanges are also available.

Component	Size	Housing material	Main Seal material	End connection	Special requirements				
Coupler (Style 250)	1⁄2" (DN 15)	SS 316	Fluoroelastomer (FKM, Viton®)	NPT (female)	Sanitary with 20 RA polished internals				
	¾" (DN 20)	Alloy 20	EPDM	BSPP (female)	FDA or USP approved seals				
	1" (DN 25)	Hastelloy C	PTFE	Flanged*	Keyed couplings				
	1½" (DN 40)		Perfluoroelastomer (FFKM/Chemraz®/Kalrez®)	(ANSI Class 150)	Certification documentation				
	2" (DN 50)		(ITRIM/OHEIHIAZ /Railez)	Triclover					
	3" (DN 80)								
	4" (DN 100)								
Adapter (Style 260)	½" (DN 15)	SS 316	Fluoroelastomer (FKM, Viton®)	NPT (female)	Sanitary with 20 RA polished internals				
	¾" (DN 20)	Alloy 20	EPDM	BSPP (female)	FDA or USP approved seals				
	1" (DN 25)	Hastelloy C	PTFE	Flanged*	Keyed couplings				
	1½" (DN 40)		Perfluoroelastomer	(ANSI Class 150)	Certification documentation				
	2" (DN 50)		(FFKM/Chemraz®/Kalrez®)	Triclover					
	3" (DN 80)								
	4" (DN 100)								
Repair Parts	Please refer to maintenance manuals for ordering parts.								

Repair Parts

*Metric (DN) flanges also available by special order.

Not all sizes available for all housing materials.

CERTIFICATION DOCUMENTATION

All our couplings are individually and rigorously tested for leaks before being released for sale. In addition, we can provide certification documentation for our couplings.

- Material test certification (heat lot codes with chemical and physical properties)
- Seal material certification (FDA and USP certifications)
- Certificates of conformance
- Production test certificates (pressure test certificates)
- Certified drawings

SPECIAL REQUIREMENTS

We understand that you may have special requirements not covered by our standard products. Our engineering staff welcomes the challenge of your unique requirements.

SELECTION GUIDE

HOUSING MATERIAL	Size, inch (DN)							Housing style			
	1⁄2 (15)	34 (20)	1 (25)	1.5 (40)	2 (50)	3 (80)	4 (100)	Standard	Keyed	Sanitary	
Stainless Steel	•	•	•	•	•	•	•	•	•	•	
Alloy 20 (Carpenter 20)					•	•		•			
Hastelloy C			•	•	•			•	•		

SEAL MATERIAL	Size, inch (DN)								Housing style		
	1⁄2 (15)	3⁄4 (20)	1 (25)	1.5 (40)	2 (50)	3 (80)	4 (100)	Standard	Keyed	Sanitary	
Fluoroelastomer (FKM, Viton®)	•	•	•	•	•	•	•	•	•	•	
EPDM	•	•	•	•	•	•	•	•	•	•	
PTFE (Teflon®)	•	•	•	•	•	•	•	•	•	•	
Perfluoroelastomer (FFKM, Chemraz®, Kalrez®)	•	•	•	•	•	•	•	٠	•	•	

END CONNECTION	Size, inch (DN)							Housing style		
	1⁄2 (15)	3⁄4 (20)	1 (25)	1.5 (40)	2 (50)	3 (80)	4 (100)	Standard	Keyed	Sanitary
Female threaded (NPT or BSPP)			•	•	•	•		•	•	•
Flanged	•	•	•	•	•	•	•	•	•	•
Triclover*	•	•	•	•	•	•	•	•	•	•

*Triclover end connections are normally made to US standard. By special request, they may be made to DIN standard. Custom end connections are also available.

CHEMICAL COMPATIBILITY GUIDE

Please see www.cdivalve.com for information about compatibility with a wide range of chemicals.

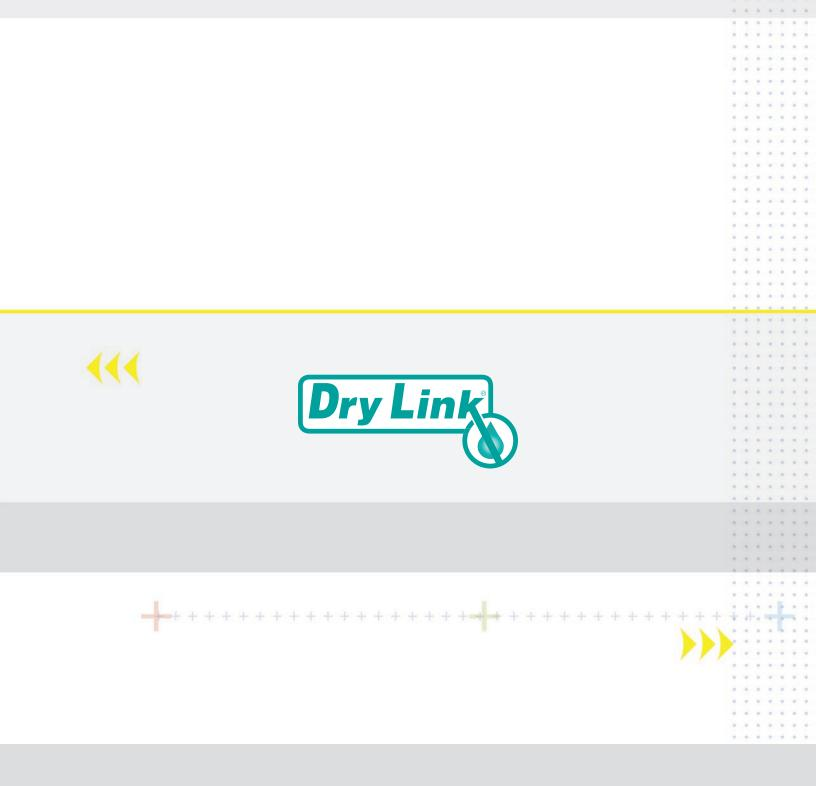
HELP KEEP OUR PLANET GREEN

Dry Link is a global company, with products in place on all continents. As responsible citizens of this planet, our customers are choosing environmentally friendly products such as Dry Link couplings to help reduce global warming, improve deteriorating ecology, and save disappearing wildlife. We can't solve the climate crisis alone, but we can take small steps together. Dry Link couplings help keep the planet green ...Go for the GREEN!

CHEMICALS MAY COST ONLY PENNIES PER GALLON (UNTIL THEY DRIP AND COST THOUSANDS IN FINES)

You can avoid big fines by using Dry Link couplings. These dry disconnect couplings use a unique patented drip-free design to trap chemicals before they leak on the ground or floor. You will avoid costly cleanups while protecting both workers and the environment. Plus, our couplings are compact and lightweight for easy handling and use fewer internal components for maximum flow.





CONTROL DEVICES, LLC 1555 LARKIN WILLIAMS ROAD FENTON, MISSOURI 63026

> +1 636.660.7100 +1 800.233.1477 WWW.CDIVALVE.COM